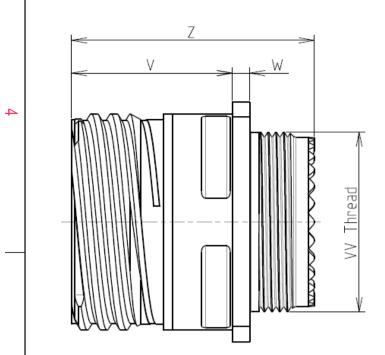
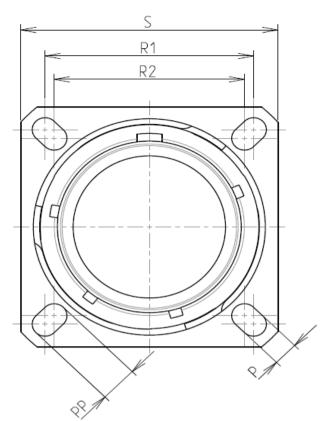
т	D	г	m	D	C







LA

Keying Shown as example

CHARACTERISTICS

Н

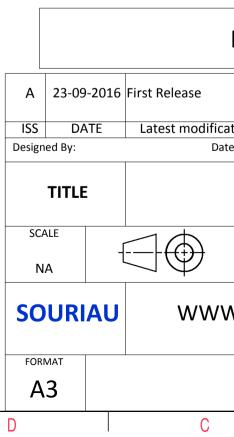
ယ

-Standard : Based on MIL-DTL-38999 Series III

	-Shell Material	: Aluminium				
	-Shell Plating	: Olive drab Cadmium				
	-Insulator	: Thermoplastic				
	-Contacts	: Copper Alloy				
	-Seals & Grommet	: Silicon Elastomer				
\sim	-Contact Plating	: Gold over copper Alloy 0.8μm minimum				
	-Durability	: 500 Mating cycles				
	-Delivered with Souriau contacts and Accessories					
	-Temperature Range	65℃ to +175℃				
	-Salt Spray	: 500 hours				
	-Mass	: 68.7 g ± 10%				
	BASIC SERIES:	8D 0 - 23 W 35 S				
	SHELL TYPE : Square	Flange Receptacle				

dimension		
Nominal		
3.91±0.2		
6.15±0.2		
34.93		
31.75		
42.9±0.3		
20.07+0/-1.25		
2.1/3.2		
31.5 Max		
M34x1-6g		

SOURIAU shal due to a us the Specificatior (profest



ORIENTATION : B

CONTACT LAYOUT : 23-35

CONTACT TYPE : SOCKET(500 Matings)

Е

BASIC SERIES: 8D 0 23 W 35 S B SHELL TYPE : Square Flange Receptacle 23 W 35 S B CONTACT TYPE : Standard Crimp Contact <

G

F

				4	
LAYOUT SHOWN AS	EXAMPLE			3	
all not be liable for any non-conformity or damage use of the Products which does not comply with ons issued by either of the Parties or by a third party essional recommendation, technical notice.) <u>Country</u> Jurisdiction & Control List FR Not Listed PN: 8D023W35SB					
ation - by MOD N° te: CUSTOMER DRAWING Aluminium Receptacle 8D series					
General linear NPRDS / PROJECT Tolerances: 859 ± This document is the property of SOURIAU V.SOURIAU.COM it must not be reproduced or					
communicated without permissionSOURIAU DRG N°SHEET8D023W35SB-C1/2BA			SHEET		
1	5				

	T	Q	т	т	D		0
	Contact Lav	yout					
4		77 10 10 10 10 10 10 10 10 10 10 10 10 10				SQL	ARE FLANGE RECEPTACLE (TYPERAR MOUNTING R1
	7 -428 (10.87) -237 (6.02) 5 8 -332 (8.43) +.333 (8.46) 5 9 -332 (8.43) +238 (6.05) 5 10 -332 (8.43) +143 (3.63) 6	$\begin{tabular}{ c c c c c c c c c c c c c c c c c c c$					
ω	11 -332 (8.43) +048 (1.22) 6 12 -332 (8.43) -047 (1.19) 6 13 -332 (8.43) -047 (3.61) 6 14 -332 (8.43) -142 (3.61) 6 15 -332 (8.43) -237 (6.02) 6 16 -249 (6.32) +380 (9.65) 6 17 -249 (6.32) +285 (7.24) 6 18 -249 (6.32) +190 (4.83) 6 Contacts Contacts	2 +.083 (2.11)095 (2.41) 3 +.083 (2.11)190 (4.83) 4 +.083 (2.11)285 (7.24) 5 +.083 (2.11)380 (9.65) 6 +.083 (2.11)475 (12.07) 7 +.166 (4.22) +.428 (10.87) 8 +.166 (4.22) +.333 (8.46) 23-35) Location					
	position ID X-axis (mm) Y-axis (mm) Cont position 19 -249 (6.32) +.095 (2.41) 6 20 249 (6.32) +.000 (0.00) 7 21 249 (6.32) 095 (2.41) 7 22 249 (6.32) 095 (2.41) 7 23 249 (6.32) 190 (4.83) 7 23 249 (6.32) 285 (7.24) 7 24 249 (0.32) 380 (9.05) 7 25 166 (4.22) +.428 (10.87) 7 26 166 (4.22) +.333 (8.46) 7	$\begin{array}{c c c c c c c c c c c c c c c c c c c $			Γ		
2	$\begin{array}{c ccccccccccccccccccccccccccccccccccc$	$\begin{array}{ccccccc} \hline & 1.232 & (-2.232) & (-2.232) \\ \hline & 1.248 & ((-3.22) & +2.288 & ((-7.24)) \\ \hline & 9 & +2.49 & ((-3.22) & +1.90 & (0.483) \\ \hline & 0 & +2.49 & ((-3.22) & +.0.95 & (2.41) \\ \hline & 1 & +2.49 & ((-3.22) &0.95 & (2.41) \\ \hline & 3 & +2.49 & ((-3.22) &0.95 & (2.41) \\ \hline & 3 & +2.49 & ((-3.22) &0.95 & (2.41) \\ \hline & 3 & +2.49 & ((-3.22) &0.95 & (2.41) \\ \hline & 3 & +2.49 & ((-3.22) &0.95 & (2.41) \\ \hline & 3 & +2.49 & ((-3.22) &0.95 & (2.41) \\ \hline & 3 & +2.49 & ((-3.22) &0.95 & (2.41) \\ \hline & 3 & +2.49 & ((-3.22) &0.95 & (2.41) \\ \hline & 5 & +.249 & ((-3.22) &0.95 & (2.41) \\ \hline & 5 & +.249 & ((-3.22) &0.95 & (2.41) \\ \hline & 5 & +.249 & ((-3.22) &0.95 & (2.41) \\ \hline & 1 & +3.32 & ((-3.43) &0.47 & (1.19) \\ \hline & 1 & +.332 & ((-3.43) &0.47 & (1.19) \\ \hline & 1 & +.332 & ((-3.43) &237 & ((-0.2)) \\ \hline & 3 & +.332 & ((-3.43) &237 & ((-0.2)) \\ \hline & 3 & +.332 & ((-3.43) &237 & ((-1.2)) \\ \hline & 5 & +.467 & (11.86) & +.154 & (-3.91) \\ \hline & 6 & +.468 & (12.40) & +.061 & (1.55) \\ \end{array}$					SOURIAU shall not due to a use of the Specifications is (profession
	Contacts (Insert arrangement: position Contact position Location Con position ID (mm) (mm) 47 +.000 (0.00) +.333 (8.46) 48 +.000 (0.00) +.238 (6.05) 99 49 +.000 (0.00) +.143 (3.63) 99 50 +.000 (0.00) +.048 (1.22) 100 (Applicable to MIL-DTL-38 (Applicable to MIL-DTL-38) (Applicable to MIL-DTL-38)	Location tact on ID X-axis (mm) Y-axis (mm) 7 +.415 (10.54) +.000 (0.00) 8 +.488 (12.40) 061 (1.55) 9 +.428 (10.87) 142 (3.61) 0 +.428 (10.87) 237 (6.02)			A ISS Design		First Release Latest modification Date:
_	Shell Arrangement Number of contacts Size contacts 23 -35 100 22D	Service Contact Supersedes rating location MS27532-35 M All MS27532-35					
					SC	URIAU	WWW.S
						NMAT	
	H	G	F	E	D		С

